Monthly Investment Update: As of 30 November 2023

Net Tangible Assets (NTA)	A\$768,495,790	NTA Per Unit	A\$2.38	Distribution Yield (NTA)	8.41%
Distribution Frequency	Monthly	ASX Unit Price	A\$2.12	Distribution Yield (Unit Price)	9.45%

Fund Performance

As of 30 November 2023	1 Month	3 Month	6 Month	1 Year	2 Year Annualised	3 Year Annualised	Inception* Annualised	Inception* Cumulative
Total Returns (Net)	+1.38%	+2.01%	+6.20%	+13.21%	+4.04%	+4.80%	+3.50%	+15.07%
Distribution (% of NTA) ⁽¹⁾	+0.71%	+2.10%	+3.97%	+6.84%	+5.99%	+5.48%	+4.52%	+19.77%

^{*} Inception of KKC was 21st November 2019

Distribution Based on Closing NTA ⁽¹⁾ (%)	Jul	Aug	Sept	Oct	Nov	Dec	Jan	Feb	Mar	Apr	May	Jun	FYTD
Previous Financial Year	+0.49%	+0.48%	+0.48%	+0.49%	+0.49%	+0.49%	+0.49%	+0.48%	+0.47%	+0.47%	+0.47%	+0.47%	+5.77%
Current Financial Year	+0.71%	+0.70%	+0.70%	+0.69%	+0.71%	-	-	-	-	-	-	-	+3.50%

For a full list of distributions made since Inception, please visit the Investor Centre at www.kkcaustralia.com.au. Past performance is not indicative of future performance and the portfolio characteristics are subject to change.

Market Update:

- High Yield Bonds returned +4.6%⁽⁸⁾ in November, bringing YTD performance to +9.4%. Risk assets saw positive performance in November as benign inflation data, dovish Fed rhetoric, and resilient growth caused investors to position for earlier cuts by mid-2024. The High Yield asset class was further impacted by a two week stretch of positive inflows totalling \$10.7bn, the second largest on record. Spreads and yields tightened alongside positive economic data.
- Loans performance of +1.2%⁽⁹⁾ in November lagged the rate induced rally in high yield bonds. The loan asset class also experienced steady retail inflows and the second heaviest CLO origination of the past 18 months. YTD performance stands at +11.5%.

Dividend Update:

KKC declared a distribution of A\$0.017 (0.71% of NTA) for the month. This is in line
with the announced FY24 distribution estimate of A\$0.20. As of 30 November, ASX
Unit Price of A\$2.12, this represents a yield of ~9.45%⁽²⁾.

Portfolio Update:

- European Direct Lending (EDL) had no new additions over the month. There was
 one realization, a Singapore based Education Services business. EDL represents
 ~44% of KKC's portfolio invested across 39 assets as at month end.
- A case study on one our EDL deals can be found on page 3.
- The weighted average price of the underlying KKC assets in the portfolio stood at 93.1% of par as at month end. The Yield to Maturity, which is inversely related to prices, stood at 11.6% and the current yield of the underlying assets in the portfolio was $10.2\%^{(3)}$.

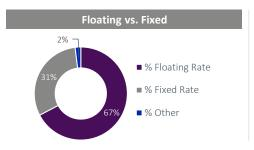
	Attribution Analysis					
MTD Performance Drivers				YTD Performance Dr	ivers	
	Top Contributors	Top Detractors		Top Contributors	Top Detractors	
By Rating	CCC Rated B Rated Not Rated	-	By Rating	CCC Rated B Rated Not Rated	-	
By Sector	Leisure Technology & Electronics Services	Basic Industry	By Sector	Leisure Services Technology & Electronics	-	

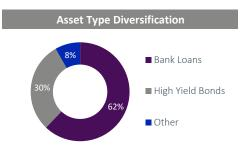


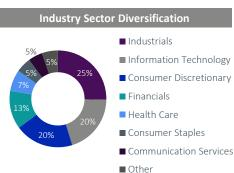
Monthly Investment Update: As of 30 November 2023

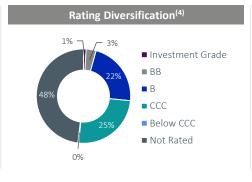
Portfolio Construction⁽⁴⁾

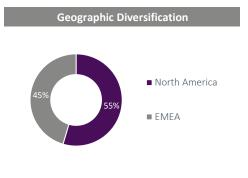












Other Portfolio Details(3)

Number of Issuers ⁽³⁾	Asset Mix	Yield-to-Maturity on Underlying Assets	Portfolio Interest Rate Duration	Average Price	Current Yield on Underlying Assets
195	56% Traded Credit / 44% Private Credit	11.6%	1.0	93.14	10.2%

Top 100 Issuer Summary: % of Portfolio

Top 10	Top 20	Top 25	Top 50	Top 100
18.6%	34.1%	40.8%	66.0%	91.4%

Top 10 Holdings

Holding	Weight	Туре	Sector	Fixed/Floating	Security	Seniority	Country	Currency
Ardonagh Group	2.06%	Loans	Insurance Brokers	Floating	Senior Secured	First Lien	United Kingdom	GBP
ICE	2.06%	Loans	Biotechnology	Floating	Senior Secured	First Lien	Italy	EUR
PIB Inc	1.95%	Loans	Insurance Brokers	Floating	Senior Secured	First Lien	United Kingdom	GBP
esPublico	1.93%	Loans	Application Software	Floating	Senior Secured	First Lien	Spain	EUR
Advania Sverige AB	1.91%	Loans	IT Consulting & Other Services	Floating	Senior Secured	First Lien	Sweden	SEK
PSAV Inc	1.83%	Loans	IT Consulting & Other Services	Floating	Senior Secured / Subordinated	Unsecured	United States	USD
Wella Corp/The	1.78%	Loans	Personal Care Products	Floating	Senior Secured	First Lien	Switzerland	GBP
НКА	1.71%	Loans	Research & Consulting Services	Floating	Senior Secured	First Lien	United Kingdom	USD
Douglas Holding AG	1.68%	Bonds	Other Specialty Retail	Fixed	Senior Secured / Senior Unsecured	First Lien	Germany	EUR
Caldic BV	1.66%	Loans	Distributors	Floating	Senior Secured	First Lien	Netherlands	USD
	18.57%							

This investment update and the statistics surrounding the top 10 holdings in the KKR Credit Income Fund is provided solely for informational purposes. The information contained herein is only as current as of the date indicated, and may be superseded by subsequent market events or for other reasons.

For more information please refer to www.kkcaustralia.com.au



Monthly Investment Update: As of 30 November 2023

Portfolio Case Study

Company Overview

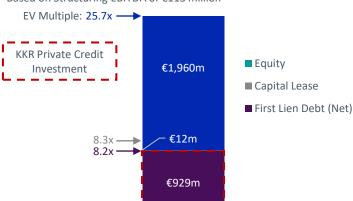
- Envirotainer Ltd, headquartered in Sweden, designs, manufactures and leases temperature-controlled air freight ("TCAF") containers that are leased to the biopharma industry. The containers primarily transport high value biologics which rely on "just-in-time" shipments, often made 2-7 days before stock runs out given their short shelf-life and must be transported within a certain regulator-mandated temperature range due to their high sensitivity.
- Envirotainer is a leading player globally with ~70% market share, leveraging a network of 6,600 containers and 64 global stations to transport over 2 million doses daily.
- Direct customers are typically airlines / freight forwarders who lease the
 containers to transport items for and on behalf of pharma companies
 which pre-qualify certain types of containers by trade route and product
 type.

Transaction Overview

- EQT and Mubadala consortium acquired Envirotainer in July 2022 from Cinven (rolling a minority stake) in a competitive process for just under €3 billion (25.7x EV/EBITDA).
- KKR Private Credit team has worked on Envirotainer in the past, including a commitment to Cinven when they bought the asset in 2018, and has a strong sector knowledge built on KKR Credit's investment in an industry competitor. This incumbent knowledge allowed the team to support EQT's bid under an accelerated timeline.
- Our investment thesis is based on the following: i) Envirotainer's long-term leading market position with a strong reputation for reliability and availability in a mission-critical product offering, ii) recurring demand from top 200 accounts with <1% of volume churned p.a., iii) strong pricing power with historically proven ability to pass through price increases, iv) attractive unit economics, v) structurally growing non-cyclical end market driven by increasing demand in emerging markets.

Capital Structure at Investment

Based on Structuring EBITDA of €113 million



Envirotainer°

Company	
Country	Sweden
Industry	Air Freight & Logistics
Sponsor	EQT, Mubadala & Cinven (rolling minority)

Investment	
Date of Investment	July 2022
Date of Maturity	July 2029
KKR Private Credit Investment	€185mm
KKR Role	Club
Use of Proceeds	Acquisition Financing
Inception Revenue	€210mm
Inception EBITDA	€113mm
Inception EV	€2,902mm

Facilities	First Lien 1	Delayed Draw Term Loan	
Facility Size	€929	€113mm	
KKR Private Credit Investment	\$56mm	€110mm	€20mm
Currency	USD	EUR	EUR
Coupon	SOFR+600bps	E+600bps	E+600bps
Floor	0.75%	0.00%	0.00%
OID / Fees		2.5%	
Call Protection		NC1, 101	
Covenants		Cov-Lite	

Note: The specific investment identified is not representative of all of the securities purchased, sold or recommended for advisory clients, and it should not be assumed that the investment in the company identified was or will be profitable. There is no guarantee that the strategy will hold any or all of the securities identified. Our investment thesis is subject to change. In instances where our view on the issuer changes, the KKC portfolio may adjust its positioning. Please refer to "Important Information" at the end of this report for further information on KKR's inside information barrier policies and procedures. Please note that all third party trademarks included in this report are registered trademarks of the company represented by such trademark and such companies have no affiliation with KKR except as indicated. For illustrative purposes only. For more information please refer to www.kkcaustralia.com.au



Monthly Investment Update: As of 30 November 2023

KKC Overview

The Trust aims to provide investors with attractive, risk-adjusted returns and access to a diversified portfolio of income generating alternative credit investments through the Trust's investment across strategies managed by the credit investment teams of Kohlberg Kravis Roberts & Co. L.P. ("KKR").

These strategies comprise the Global Opportunistic Credit strategy and European Direct Lending strategy, which seek to take advantage of the attractive opportunities that KKR sees in the market. The Trust's investment objective is to provide an income stream as well as to achieve attractive long-term capital appreciation over a full market cycle.

KKC has announced that for the financial year ending June 2024, KKC is targeting a distribution of +8.6% based on the issue NTA per unit of A\$2.3308⁽²⁾ (20.0c per year). The Trust continues to target a medium-term average total return of 6% - 8% per annum⁽⁵⁾ through the market cycle.

The Trust is appropriate for investors seeking income distribution to be used as a satellite allocation within a portfolio where the investor has a 5+ year investment timeframe and a medium to high risk/return profile. Investors should refer to the Target Market Determination (<u>TMD</u>) document for further information.

KKR Overview

Established in 1976, KKR is a global investment firm with industry-leading investment experience, a pioneering attitude to ESG management and a strong culture committed to teamwork.

As of 30 September 2023, KKR had A\$820.7 billion of assets under management, of which A\$314.6 billion sits within KKR Credit. (6)

KKR has a global presence with offices in 24 cities across 4 continents, including Sydney, Australia. KKR employs approximately 170 investment professionals in the Credit business.

KKC represents the largest pool of capital for KKR's Australian business and KKR now has two permanent members of its Client Partner Group based in Sydney. The Client Partner Group is responsible for client and market engagement across KKR's breadth of funds and strategies

	KEY TRUST INFORMATION AS AT 30 November 2023
Trust Name	KKR Credit Income Fund (ARSN 634 082 107)
ASX Code	KKC
ASX Listing	21 November 2019
Market Capitalisation	683,771,828
Units On Issue	322,533,881
Investment Manager	KKR Australia Investment Management Pty Ltd (ABN 42 146 164 454)
Responsible Entity	The Trust Company (RE Services) Limited (ABN 45 003 278 831)
Management Fee	0.88% per annum of the NTA, plus net GST of 0.022% per annum of the NTA ⁽⁷⁾
Performance Fee	Up to 5.125% of the net annualised return (inclusive of net GST, less RTIC), multiplied by the 'Adjusted NAV' with a hurdle of RBA cash rate plus 4.00% and subject to a high water mark ⁽⁸⁾
Asset Class	Fixed Income, AUD Hedged

CONTACT INFORMATION

BOARDROOM

1300-131-856 (Australia) +612-9290-9688 (outside Australia) www.boardroomlimited.com.au enquiries@boardroomlimited.com.au KKR CREDIT INCOME TRUST www.kkcaustralia.com.au

RESEARCH







For more information please refer to www.kkcaustralia.com.au



Monthly Investment Update: As of 30 November 2023

Footnotes

- (1) Distribution % calculated as the distribution per unit divided by the closing NTA of the previous month. The multi period calculations sum the dividend yields received and does not compound them.
- (2) Net of fees and expenses incurred by the Trust, but before tax. The target distribution is only a target and may not be achieved. All investments are subject to risk which means you may lose all or a portion of the amount you invest or you may otherwise achieve distributions and returns that are lower than any target distribution or target return. Before making an investment decision, it is important to understand the risks that can affect the value of your investment. Investors should read the risks described in Section 8 of the PDS
- (3) Represents KKR estimates of the yields of the portfolio's underlying assets, excluding cash, as of 30 November 2023.
- (4) Source: KKR as of 30 November 2023. Credit ratings are statements of opinion of a relevant credit agency about the likelihood of a borrower to meet its interest and principal payment and repayment obligations when they fall due. Credit ratings are not statements of fact or recommendations to purchase, hold or sell securities. Credit ratings do not address the suitability of securities or the suitability of securities for investment purposes, and should not be relied upon as investment advice.
- (5) Target medium-term average total return net of fees and expenses incurred by the Trust, before tax. The distribution yield over a given period may be lower

- than the total return in this period to the extent that the total return includes unrealised gains. Investors should review the Risk summary set out in Section 1 and Section 8 of the PDS for important information regarding Target Total Returns and the Trust's ability to achieve them. Past performance is not indicative of future results.
- (6) The KKR Credit group is comprised of KKR Credit Advisors (US) LLC, KKR Alternative Investment Management and KKR Credit Advisors (EMEA) LLP. AUM is updated quarterly in line with KKR's public filings.
- (7) This is a summary only see section 9 of the PDS for more detail.
- (8) High Yield Bond returns represented by ICE BofA US High Yield Master II Index.
- Leveraged Loan returns represented by Morningstar LSTA US Leveraged Loan Index.

IMPORTANT INFORMATION

GENERAL

This information has been prepared by KKR Australia Investment Management Pty Ltd ABN 42 146 164 454, AFSL 420 085 ("KKR" or "The Manager"), and authorized for release and issued by The Trust Company (RE Services) Limited ABN 45 003 278 831, AFSL 235150 ("TTCRESL"). TTCRESL is the responsible entity and issuer of the KKR Credit Income Fund ARSN 634 082 107 ("Trust"). TTCRESL has appointed KKR to act as the manager of the Trust. This update is general information only and is not intended to provide you with financial advice or take into account your objectives, financial situation or needs. You should consider, with a financial adviser, whether the information is suitable for your circumstances. To the extent permitted by law, no liability is accepted for any loss or damage as a result of any reliance on this information. Past performance is not indicative of future performance. This information is believed to be accurate at the time of compilation and is provided in good faith. This information may contain information contributed by third parties. KKR and TTCRESL do not warrant the accuracy or completeness of any information contributed by a third party. Any term not defined in the document has the same meaning as defined in the PDS.

Before making any investment decisions you should consider the Product Disclosure Statement (PDS) and Target Market Determination (TMD) for the Trust issued by TTCRESL and the Trust's other periodic and continuous disclosure announcements lodged with the Australian Securities Exchange (ASX), which are available at www.kkcaustralia.com.au or can be obtained by calling 1300-131-856 within Australia

None of KKR, its affiliates or its related corporate bodies, or any company in the Perpetual Group (Perpetual Group means Perpetual Limited ABN 86 000 431 827 and its subsidiaries) guarantees the performance of the Trust or the return of an investor's capital. This information does not constitute an offer, invitation, solicitation or recommendation with respect to the purchase or sale of the Trust's units.

Information in this Document

This information is only as current as the date indicated, and may be superseded by subsequent market events or for other reasons.

This information may contain projections or other forward-looking statements and comments regarding future events, including targets or expectations regarding the Trust's business, plans and strategies. Forward-looking statements also include prospective financial information for the Trust. Forward looking statements can generally be identified by the use of forward looking words such as, "expect", "anticipate", "likely", "intend", "should", "could", "may", "predict", "plan", "propose", "will", "believe", "forecast", "estimate", "target" and other similar words that involve risks and uncertainties. Indications of, and guidance or outlook on, future earnings or financial position or performance are also forward looking statements. Forward looking statements involve inherent risks and uncertainties, both general and specific, and there is no assurance that such events or targets will be achieved. A number of important factors could cause the Trust's actual results to differ materially from the plans, objectives, expectations, estimates and intentions expressed in such forward looking statements, and many of these factors are beyond the control of TTCRESL and KKR. This information is not a promise or representation as to the future and past performance is not a guarantee of future performance. Statements or assumptions in this information as to future matters may prove to be incorrect and may be superseded by subsequent market events or for other reasons. You acknowledge that the circumstances may change and that this information may become outdated as a result.

You should make your own independent assessment of this information and seek your own independent professional advice in relation to the information and any action taken on the basis of the information.

Any term not defined in this document has the same meaning as defined in the PDS.

For more information please refer to www.kkcaustralia.com.au

